

DOORLITE COLLECTION

www.trimlite.com



Homes come in every shape, size and design. So, whether your home is old or new, big or small, Contemporary or Colonial, finding a glass style that compliments what you have is important.

Our designers understand this. They have created designs that are simple to intricate, clear to obscure. This is where solid metals, textured and beveled glass come together to create true works of art. Everyone is different and so are our designs.

Let Trimlite help you create a front entrance that will be the focal point of your home and a true reflection of your taste and style. So now, it's your time to choose.




TABLE OF CONTENTS

Privacy Guide		4-5	Lexington	Patina	34-35
Specifications		6-7	Royston	Patina	36
Design Guide		8-11	Auburn	Patina	37
Perimeter	Sandblast	12-13	Everton	Patina and Zinc	38-39
Narrows	Patina	14	Pinehurst	Forged Iron	40
Granville	Patina	15	Verona	Forged Iron	41
Sullivan	Sandblast	16	Riverton	V-Groove	42
Waterton	Patina	17	Star	Brass and Zinc	43
Modena	Patina and Zinc	18-19	Solution Series	i	44-47
Hollister	Patina	20-21	Retro Series		48-51
Canterbury	Patina	22-23	Internal Blinds	Raise, Lower and Tilt	52-53
Adelaide	Patina	24-25	Venting		54-55
Artisan	Patina	26-27	Clear One Lite	5	56
Beauty Shots		28-29	Internal Grids		57
Harlow	Patina	30-31	Mix and Match		58
Niagara	Brass, Patina and Zinc	32	Frame Profiles		59
Madison	Castlite Glass	33	Size Specificat	ions	60

PRIVACY GUIDE

Trimlite offers an extensive line of designs to choose from and the degree of openness or obscurity varies considerably. To help your decision making process we have photographed each design under controlled circumstances so that you can see the difference. With each picture, we have included a number which represents the 'Privacy Level' for that particular design. This number will be referenced on the individual product page as well. Note: this 'guide' is subjective. It should only be used when comparing Trimlite designs.

B: BRASS FI: FORGED IRON P : PATINA Z: ZINC




Clear glass

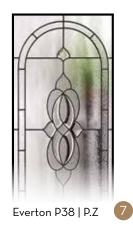


Canterbury P22 | P (8)





Adelaide P24 | P 8







Artisan P26 | P



Granville P15 | P



Madison P33







Modena P18 | P.Z





COMPLETELY CLEAR Objects can be clearly seen through the glass from the opposite side.

DIFFUSED/DISTORTED Objects are distorted, but can still be detected from the opposite side.

COMPLETELY OPAQUE Only light will travel through from the opposite side.



Narrows P14 | P





Niagara P32 | B.P.Z. 7















Please Note: Due to ongoing product development Trimlite reserves the right to make changes in design, materials and specifications without notice. Please contact your dealer for more information.

Doorlites featured in either smooth (white), woodgrain (stained), or fir (stained) fiberglass doors. Some exceptions apply. Door slabs supplied by Plastpro, inc., a leading manufacturer of fiberglass door products. Contact your dealer for a complete list of Plastpro products available in your area.



DOORLITES | TRIMLITE 5

SPECIFICATIONS

CONSTRUCTION

- Handcrafted, our decorative glass panels stay true to their stained glass roots.
- Our selection of premium art glass and bevels, which makes our designs come to life, are hand cut and fitted. Careful consideration is given to choosing textures, complementing elements are crucial to a design's given appeal.
- Using solid metals, where all of the joints are soldered by hand, ensures the panels will be strong enough to withstand daily use.
- Once assembled, the panel undergoes a thorough cleaning and inspection process. This attention to detail is our assurance of quality to you.

GLASS VARIATION

Decorative pattern glass is handmade. Through this process, slight imperfections or discolourations are inherent characteristics of all handcrafted glass. Bubbles or seeds, slight surface flaws and subtle variations in textures vary depending on the pattern. Some glass patterns, like Swirl and Drawn, are more likely to have these inclusions. They are not considered defects.



Swirl Glass Detail



Drawn Glass Detail

CAMING OPTIONS

Hand soldered metals in 3 finishes. See individual product pages for availability.



Brass Caming Subtle gloss finish that defines luxury and style.



Patina Caming Black satin finish offers a rustic or antique look to your home.



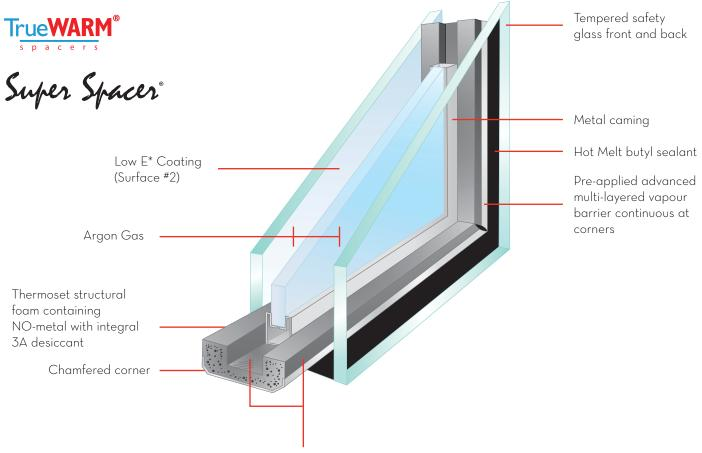
Zinc Caming Brushed chrome appearance brings a contemporary look to your entrance.

INSULATING SYSTEM

All Trimlite Decorative Doorlites are made with Super Spacer[®] Cushion Edge[™], a flexible, U-shaped, silicone foam tape product used to wrap around and cushion our center decorative panel. Featuring a vapor barrier backing, the product used in combination with Hot Melt butyl, provides a superior Warm-Edge seal.

PERFORMANCE FEATURES

- Warm-Edge Benefits: Superior silicone foam insulation, low thermal conductivity
- Silicone Foam Features: Excellent UV resistance and extreme temperature performance
- Dual-Seal Performance: Chamfered corners for increased sealant depth
- Tempered Safety Glass for your piece of mind
- Low E* with Argon Gas for your comfort



Pressure sensitive acrylic adhesive

All Trimlite Doorlites are certified by the National Accreditation and Management Institute, Inc. (NAMI).

All Trimlite products are energy tested. Consult your dealer for specific energy ratings.

Warranties: Our products are covered by separate limited warranties. Please contact your dealer for more information.

SuperSpacer®, TrueWarm[®] and Cushion Edge[™] are all registered trademarks of QUANNEX BUILDING PRODUCTS.

*Our doorlites are available with Low E and Argon. However, some exceptions may apply. Contact your dealer for more details.

DESIGN IDEAS | MODERN FARMHOUSE



A balanced blend of modern and rustic, the Modern Farmhouse style continues to be a rising trend. We paired some of our favorite door and glass options that intelligently mix modern and traditional.



DRS29 with 2248 Modena



DRF3F with 2215 Adelaide

> DRS00 with 2264 Sable

DESIGN IDEAS | CONTEMPORARY

CONTEMPORARY

Contemporary homes reflect the architecture and design of today. They represent smart design and curb appeal. We selected several doors that we believe represent the ethos of now and can be loved forever.



DRS00 with 2203 6-Lite Solution Series Sandblast



DRG29 with 2248 Sullivan



DRS00 with SB0764 2-Lite Solution Series Rooftop



DRG40 with 2264 Perimeter

DESIGN IDEAS | CRAFTSMAN



Craftsman homes emphasize hand-worked touches and beautiful detailing. Popularized at the turn of the 20th Century, it remains a popular design aesthetic. We have recommended several door and glass options that give you the beautiful detailing a craftsman home requires.



DRS2B

Artisan

with 2236

DRG29 with 2248 Royston



DRS00 with 2264 Narrows




DRG40 with 2208 Waterton



DSF3P with 2215 Harlow

DESIGN IDEAS | TRADITIONAL



Traditional homes are comforting and classic. Their interiors are calm, orderly and predictable. Everything matches and is consistent. We suggest these doors for completing the look in a traditional home style and décor.



DRS20 with 1842OV Star



DRG29 with 2248 Riverton



DRS40 with 2236 Niagara



DRG49 with 2248 Madison



DRS00 with 2264 Canterbury DOORLITES | TRIMLITE 11

Perimeter



Glass Size: 2264 Door: Fiberglass DRSOO (shown with custom transom and sidelite)

NOTE: Transom and custom sidelites are available. Contact your local dealer for more information. *Available with Solution Series frame.









0848 / 2248 / 0848



0836 / 2236



0764 / 2515*





0880 / 2280 / 0880 (8ft entry)

3/4" Clear Glass Edge (Note: May vary depending on frame choice.)

Sandblast

* Shown in the Plastpro Craftsman 6 Panel fiberglass. Only available in 2/10 & 3/0 x 6/8. Not available in steel. Optional matching Dentil Shelf available.


Sandblast

PRIVACY (8

Privacy Guide. See pages 4 and 5.

 ** Shown in the Plastpro Shaker 3 Panel fiberglass door. Available in 2/8, 2/10 & 3/0 x 6/8

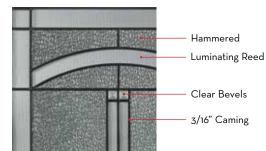
Narrows





0848 / 2248 / 0848



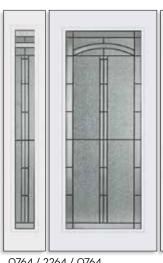


Patina



Privacy Guide. See pages 4 and 5.







0764 / 2264 / 0764

2215*

* Shown in the Plastpro Shaker 3 panel fiberglass door. Available in 2/8, 2/10 & 3/0 x 6/8.

** Shown in the Plastpro Craftsman 6 Panel fiberglass. Only available in 2/10 & 3/0 x 6/8. Not available in steel. Shown with optional matching dentil shelf.


Granville



0848 / 2248 / 0848



0836 / 2236 / 0836



0764 / 2264 / 0764 with Transom

0764 / 2215* / 0764

 * Shown in the Plastpro Shaker 3 panel fiberglass door. Available in 2/8, 2/10 & 3/0 x 6/8.





1/2" Caming 3/16" Caming Clear Bevels Granite Mistlite




Privacy Guide. See pages 4 and 5.

Sullivan





Glass Size: 2264 Door: Fiberglass DRG40





0764 / 2064 / 0764


Waterton



0848 / 2248 / 0848



0836 / 2236 / 0836



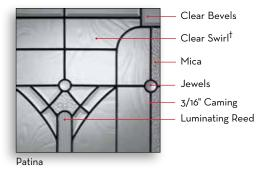
Waterton	0836*	2236*	0848	2248	0764*	2264	2208*
Patina	-	•	-	-	•	-	-

NOTE: Transom and custom sidelites are available. Contact your local dealer for more information. *Available with Solution Series frame.



• Privacy Guide. See pages 4 and 5.

[†] Swirl glass often contains small bubbles/surface imperfections. They are not considered defects. See page 6 for more information.





0764 / 2208 / 0764

Modena




NOTE: Transom and custom sidelites are available. Contact your local dealer for more information. *Available with Solution Series frame.

Glass size: O764 / 2264 Zinc Door: Fiberglass DRSOO Sidelite: Fiberglass SLSOO

Modena





O764 / 2215 Patina (x3)



2264 / 0764 Patina

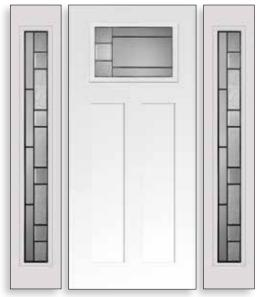


O848 / 2248 / O848 with Transom Zinc


** Shown in the Plastro Shaker 3 panel fiberglass door. Available in 2/8, 2/10 & 3/0 x 6/8.



Mainlites and Sidelites are reversible. Simply rotate the insert to create the look that works for you.



0764 / 2215** / 0764 Patina





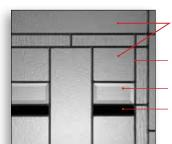
• Privacy Guide. See pages 4 and 5.

Hollister



Hollister





- 🗲 Kasumi
 - 3/16" Caming
 - Clear Bevels Black


Patina
PRIVACY



Rain

- 0848 / 2248 / 0848 with Transom
- * Shown in the Plastpro Shaker 3 panel fiberglass door. Available in 2/8, 2/10 & 3/0 x 6/8.
- ** Shown in Plastpro Fir Shaker 3 panel fiberglass door. Available in 2/8, 2/10 & 3/0 x 6/8.

Canterbury



Glass size: 0764 / 2264 / 0764 with Transom Door: Fiberglass DRG40 Sidelite: Fiberglass SLG00

NOTE: Transom and custom sidelites are available. Contact your local dealer for more information. *Available with Solution Series frame.







0836 / 2236 / 0836

2210C

0040 / 2240 / 0040



3/16" Caming Mica Lava Bevels Clear Ripple Patina



Privacy Guide. See pages 4 and 5.

0764 / 1842OV / 0764

Adelaide



NOTE: Transom and custom sidelites are available. Contact your local dealer for more information. *Available with Solution Series frame.

Adelaide



0836 / 2236 / 0836



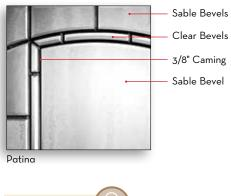
2515* / 0764



0848 / 2248 / 0848

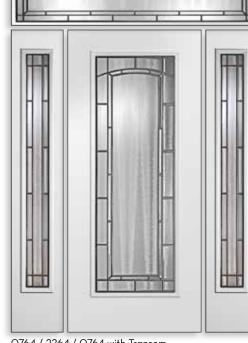


2210C



PRIVACY

Privacy Guide. See pages 4 and 5.



0764 / 2264 / 0764 with Transom

* Shown in the Plastpro Craftsman 6 panel fiberglass door. Only available in 2/10 & 3/0 x 6/8. Not available in steel. Optional matching Dentil Shelf available.


** Shown in Plastpro Fir Shaker 3 panel fiberglass door. Available in 2/8, 2/10 & 3/0 x 6/8.

Artisan





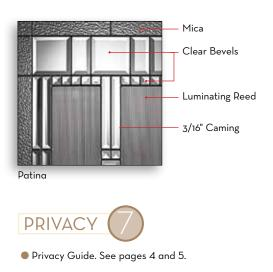








0880 / 2280 / 0880 (8ft entry)



O848 / 2248 / O848 with Transom

* Shown in the Plastpro Craftsman 6 panel fiberglass door. Only available in 2/10 & 3/0 x 6/8. Not available in steel. Optional matching Dentil Shelf available.

** Shown in the Plastpro Shaker 3 panel fiberglass door. Available in 2/8, 2/10 & 3/0 x 6/8.



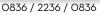


▲ Glass: 2203 Diffused White Laminate (White Lami) Door: DRSOO Sidelites: Direct Set Diffused White Laminate (White Lami)













0764 / 2515* / 0764



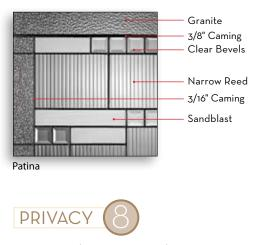
0764 / 2264 / 0764 with Transom

* Shown in the Plastpro Craftsman 6 panel fiberglass door. Only available in 2/10 & 3/0 x 6/8. Not available in steel. Optional matching Dentil Shelf available.

** Shown in the Plastpro Shaker 3 panel fiberglass door. Available in 2/8, 2/10 & 3/0 x 6/8.



2248 / 2248



Privacy Guide. See pages 4 and 5.

Harlow



*Available with Solution Series frame.

Niagara







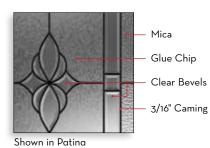
O718 Zinc

0764 / 1842OV / 0764 with Transom Zinc





O836 / 2236 Brass



Brass	
Patina 🔳 🔳 🔳	 -
Zinc	

NOTE: Transom and custom sidelites are available. Contact your local dealer for more information. *Available with Solution Series frame.

PRIVACY

• Privacy Guide. See pages 4 and 5.

Madison



0836 / 2236 / 0836



0848 / 2248 / 0848



0764 / 2264 / 0764




Madison	0836*	2236*	0848	2248	0764*	2264
Castlite						
NOTE THE						

NOTE: Transom and custom sidelites are not available for this design. *Available with Solution Series frame.




• Privacy Guide. See pages 4 and 5.



Note: Texture is on the outside of the unit.

Lexington



Lexington





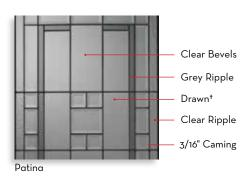




2215**



0836 / 2236 / 0836





• Privacy Guide. See pages 4 and 5.



0764 / 2515* / 0764 with Transom

- * Shown in the Plastpro Craftsman 6 panel fiberglass door. Only available in 2/10 & 3/0 x 6/8. Not available in steel. Optional matching Dentil Shelf available.
- ** Shown in Plastpro Fir Shaker 3 panel fiberglass door. Available in 2/8, 2/10 & 3/0 x 6/8.
- ⁺ Drawn glass often contains surface imperfections. They are not considered defects. See page 6 for more information.

Royston



PRIVACY

Privacy Guide. See pages 4 and 5.

Royston	0836*	2236*	0848	2248	0764*	2264	2208*	2215*	2515
Patina									

NOTE: Transom and custom sidelites are available. Contact your local dealer for more information. *Available with Solution Series frame.

* Shown in the Plastpro Craftsman 6 panel fiberglass door. Only available in 2/10 & 3/0 x 6/8. Not available in steel. Optional matching Dentil Shelf available.

** Shown in the Plastpro Shaker 3 panel fiberglass door. Available in 2/8, 2/10 & 3/0 x 6/8.

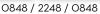


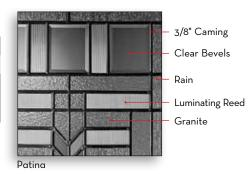













Auburn



Not available in steel. Optional matching Dentil Shelf available.

** Shown in the Plastpro Shaker 3 panel fiberglass door. Available in 2/8, 2/10 & 3/0 x 6/8.

Everton



NOTE: Transom and custom sidelites are available. Contact your local dealer for more information. *Available with Solution Series frame. Glass size: O764 / 1842OV / O764 Patino Door: Fiberglass DRS2O Sidelite: Fiberglass SLSOO

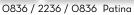


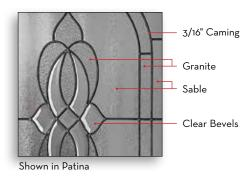
0764 / 0842RD* / 0764 Patina



0848 / 2248 / 0848 Zinc









0764 / 2264 / 0764 with Transom Zinc



Privacy Guide. See pages 4 and 5.

*Shown in a steel door. Not available in fiberglass.

Pinehurst



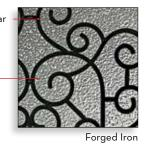


0764 / 2264 / 0764 with Transom



0848 / 2248 / 0848





Castlite

Pinehurst	0848	2248	0764	2064	2264						
Forged Iron	-		-	-	-						
NOTE: Transom and custom sidelites are available.											

Contact your local dealer for more information.

• Privacy Guide. See pages 4 and 5.

Verona





Forged Iron

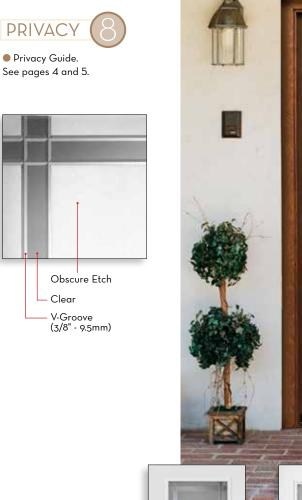
Privacy Guide. See pages 4 and 5.

Verona	0848	2248	0764	2264
Forged Iron	-			
			<i>c</i> .	

NOTE: Transom and custom sidelites are available. Contact your local dealer for more information.

Riverton

Glass size: 0764 / 2515* / 0764 Door: Fiberglass DRG6C w/ Dentil shelf Sidelite: Fiberglass SLG60





Riverton	0836*	2236*	0848	2248	0764*	2064	2264	2215*	2515				
V-Groove													
NOTE: Transom and custom sidelites are not available for this design. *Available with Solution													

* Shown in the Plastpro Craftsman 6 panel fiberglass door. Only available in 2/10 & 3/0 x 6/8. Not available in steel. Optional matching Dentil Shelf available.

 $\ast\ast$ Shown in the Plastpro Shaker 3 panel fiberglass door. Available in 2/8, 2/10 & 3/0 x 6/8.

Star



Privacy Guide. See pages 4 and 5.

Shown in Brass

Solution Series



AT THE INTERSECTION OF FORM AND FUNCTION

Thoughtful, clean lines, simple design, and peace of mind. These guiding principles inspired us to create the Solution Series. The Solution Series is perfect when you want the glass and the door to be the star, while the frame blends seamlessly into the background.

The Solution Series design eliminates any screw holes, so you don't have to worry about gaps or screw plugs. Our patented* technology uses a compression seal and interlocking joints to adhere to your door, creating a powerful bond. The frame is built to resist warping and melting in high heat areas so it can be used with any color finish. Our textured frame comes in two colors to match any stain or paint.

Glass Size: 2208 Rooftop Door: DRSOO

*US Patent Number 9, 617, 779

Solution Series - Product Features



PATENTED FRAME DESIGN



PRODUCT FEATURES

- Available in white or tan
- Shaker style low profile
- No screws, plugs, or holes
- Textured vertical grain pattern
- Patented frame system
- Connects modern, craftsman, or mid-century architectural styles
- Available in 10 sizes -- 0764, 0806, 0808, 0836, 2203, 2208, 2210, 2217, 2215, and 2236. 2215 size also available with 3-Lite and 6-Lite SDL Bars.

FRAME DETAIL Side Profile



Front Profile



Solution Series - Glass Options



Clear 🚺



Mistlite 8



Chords </u>



Diffused White Laminate 🔟 (Featuring Laminate Safety Glass)





Sable 8





Glass can be specified with Low-E to improve energy efficiency. Some exceptions may apply. Contact your dealer for more information.

Solution Series - Door Design Options

Select from one of our designs, or create your own.



Trimlite offers additional designs in 6'8", 7'0", and 8'0" designs. Contact your dealer for more information.

Retro Series



Retro is defined as remaking the past. Our Retro Series is an extension of our 1-Lite French Doors that have been remade specifically for our Exterior Doors. We selected our glass designs that balance privacy and design, as we believe your doorlite should always be elegant and safe.

Our glass designs pair perfectly with our standard frame options. And, like decorative designs, these come standard with Low-E and Argon for additional energy efficiency. Although these products may seem new, they are remade for you.

Glass: 2264 Chords Door: Fiberglass DRSOO

Retro Series - Product Features

PRODUCT FEATURES

- Frames available in white or tan
- Works with any of our standard frame options to fit your home style
- 8 unique glass designs
- 10 frame sizes
- Glass patterns suit any architectural style
- Makes a statement from any door opening
- Glass designs offer a variety of privacy settings to suit your needs

Glass<mark>: 07</mark>64 Rooftop Door: Fiberglass DRSOO (a filler

Retro Series - Glass Options















Sandblast 9



Diffused White Laminate 🔟 Featuring Laminated Safety Glass



Narrow Reed </u>



Sable 8



Screen Dot 7

Retro Series - Glass Size Options



Doors above shown with Rooftop glass, see page 48 for other glass options. * Shown in the Plastpro Craftsman 6 panel fiberglass door. Only available in 2/10 & 3/0 x 6/8. Not available in steel. ** Shown in the Plastpro Shaker 3 panel fiberglass door. Available in 2/8, 2/10 & 3/0 x 6/8.

Internal Blinds Between Glass

Glass size: 2280 / 2280 Door: Fiberglass DRSOO

Internal Blinds Between Glass

MAINLITES









2036 or 2236

2248

2064 or 2264

2080 or 2280 (8ft entry)



*Contact your local dealer for complete list of sizes and glass options available in your area.

Venting Doorlites - "EZ" LIFT






2248 2064 Note: "EZ" Vent only available in sizes shown. 2264

Our EZ Lift vent incorporates a spring assist, making it very easy to operate. No more bending down. Simply unlock, and adjust.

- All precision injection molded parts
- Spring assist for easy operation
- Maintenance free
- Cam lock for your piece of mind
- Removable screen
- Full half vent for maximum air flow



Locking Latch



Window Handle for Easy Operation

Venting Doorlites

HALF VENT



- All precision injection molded parts
- Ergonomic handle design combines functionality with a modern look
- Reinforced latch system allows for travel free operation
- Removable screen
- *Note: Contact your dealer for a complete list of grid and glass options available in your area.

Image: Sector of the sector

2064 or 2264 Clear

 (\top)

VENTING EXTENSIONS


Now you take our standard half vent and make it into a full view insert by adding our unique Venting Extension.

- Extensions interlocks with our 2036 or 2236 creating a full view doorlite
- Venting in middle of door allows for easier operation
- No more damaged screens from pets

Standard Doorlite - One Lites



Want privacy in your doorlite... Consider these obscure glass options NOTE: Obscure options are special order. Please contact your dealer for more information.




Cross Reed 🔞



Pinhead (P516) 9



Delta Frost 🧕



Rain 🧐



Glue Chip 🔞



Kasumi 🔞

Standard Doorlite - Internal Grids







2215** 3L

2215** 6L

PRAIRIE













0764 5L

2264 15L

- * Shown in the Plastpro Craftsman 6 panel fiberglass door. Only available in 2/10 & 3/0 x 6/8. Not available in steel.
- ** Shown in the Plastpro Shaker 3 panel fiberglass door. Available in 2/8, 2/10 & 3/0 x 6/8.



2515* 3L

2236 9L

STANDARD GRIDS

0836 6L

Indicate bar preference when ordering.





2236 9L

5/8" x 5/16" Contour Bar White (Georgian Bar)

0848 6L







SPECIAL ORDER GRIDS

Additional grid options available in various colours, sizes and patterns, contact your dealer for more information



764 / 2064 or 2264 / 764 White Internal Grid

Need more performance in your doorlite... Consider Cardinal LoE²-272 Glass

Available in the clear and white internal grid options, the insulating value of Cardinal's LoE²-272 patented coating is nearly double that of an ordinary insulated glass unit. In winter, LoE²-272 reflects heat back into the room. In summer, it rejects the sun's heat and damaging UV rays. The coating is virtually invisible to the eye yet blocks 84% of the sun's harmful ultraviolet rays. In fact, LoE²-272 is the clearest, highest performing glass you can buy.



Some items are special order. For a complete list of sizes, glass and grid options available in your area, contact your dealer for more information.





2210SB 4L

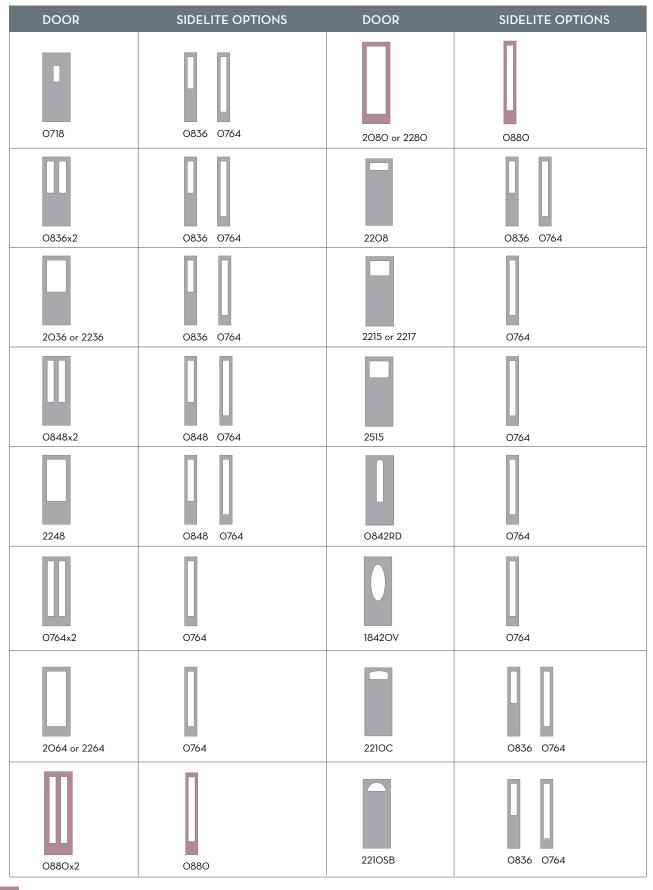






Mix and Match

Design your entrance using the following suggestions as your guide. Contact your dealer for more information.



Indicates an 8-foot High Entrance

RD: Round Top **OV**: Oval **SB**: Sunburst Top **C**: Camber Top

FRAME OPTIONS

Our complete series of "Elite" frames, whether injection moulded or extruded PVC, all have a matching woodgrain with a low profile.

Our Colonial "Plus" PVC frame profile is raised with a smooth (white) or woodgrain (tan) surface. It also comes with the continuous screw strip cover feature.


Our Mid-Century Modern (MCM) frame profile features a clean, contemporary look. It also comes with the continuous screw strip cover feature.

For a more detailed breakdown of our different frame options, please refer to the following:











ELITE WHITE FRAME - This is our Standard Maintenance Free White Frame (Does not require painting). Specifications as follows:

Construction - Injected Moulded Low Profile Surface - Woodgrain Material - White Polypropylene or White PVC Glazing Material - White foam adhesive on both channels (frame to glass & frame to door) or rubber gasket (PVC) Plugs - Used to cover screw holes NOTE: Oval (2057 OV & 1842 OV) and 2214 frame are raised.

ELITE TAN FRAME - This is our Standard Frame for Painting or Staining. Specifications as follows:

Construction - Injected Moulded Low Profile Surface - Woodgrain Material - TAN PC/ABS or Tan PVC Glazing Material - Foam tape on both channels (black two sided tape frame to glass & white one sided tape frame to door) or rubber gasket (PVC) Plugs - Used to cover screw holes NOTE: Oval (2057 OV & 1842 OV) and 2214 frame are raised.

COLONIAL "PLUS" PVC FRAME - This is our Raised Profile PVC Frame Specifications as follows:

Construction - Extruded Raised Profile w/ mechanical joints (glued) Surface - Smooth (White) or Woodgrain (Tan) Material - White PVC (does not require painting) or Tan PVC (for staining or painting) Glazing Material - Co-Extruded colour matched rubber gasket on both channels (frame to glass & frame to door) Strips - Continuous strips to cover screw holes NOTE: Not available in round tops and ovals.

MCM PVC FRAME - This is our Flat Profile PVC Frame Specifications as follows:

Construction - Extruded Flat Profile w/ mechanical joints (glued) Surface - Smooth (White) Material - White PVC (does not require painting) Glazing Material - Co-Extruded colour matched rubber gasket on both channels (frame to glass & frame to door) Strips - Continuous strips to cover screw holes NOTE: Not available in round tops and ovals.

SOLUTION SERIES FRAME - This is our Flat Profile ABS Frame Specifications as follows:

Construction - Injected Moulded Flat Low Profile Surface - Woodgrain Material - White ABS (for painting) or Tan ABC (for staining) Glazing Material- Foam tape on both channels (black two sided tape frame to glass & white one sided tape frame to door) Screwless Frame - No screws, no screw plugs, no screw strips Sizes - 0764, 0806, 0808, 0836, 2203, 2208, 2210, 2217, 2236, 2215 (1-Lite, 3-Lite, & 6-Lite) Only. Please refer to the following guide to confirm what sizes are available in our different product choices. Contact your dealer for product availability in your area.


	NAME		SIZES																													
		PAGE	0718	0836	2236	0848	2248	0764	2064	2264	2203	0806	0808	2215 (3-lite)	2215 (6-lite)	O88O (8ft)	2280 (8ft)	2208	2210	2217	2215	2515	0842RD	1842OV	2210SB	2210C	Transom	Brass	Patina	Zinc	Forged Iron	Privacy
	Adelaide	24			-	-	-	-		-												-					-		-			8
	Artisan	26			-	-	-	-	-	-																	-		-			7
	Auburn	37			-	-	-	-		-																-	-		-			7
	Canterbury	22			-	-	-	-																			-		-			8
	Everton	38		-	-	-	-	-		-													-				-		-			7
	Granville	15		-	-	-	-	-		-																	-		-			7
	Harlow	30		-	-	-	-	-		-																	-		-			8
	Hollister	20			-	-		-		-																	-		-			7
IES	Lexington	34		-	-	-		-		-																			-			5
DECO SERIES	Madison	33		-	-	-		-		-																						8
Ö	Modena	18		-	-	-		-		-																			-			7
DE(Narrows	14		-	-	-		-		-																	-		-			8
	Niagara	32	-	-	-	-	-	-																	-		-	-	-			7
	Perimeter	12		-	-	-	-	-	-	-	-							-		-							-					8
	Pinehurst	40				-		-	-	-																	-					9
	Riverton	42		-	-	-		-	-	-																						8
	Royston	36		-	-	-		-		-																			-			8
	Star	43		-	-	-		-																			-	-				4
	Sullivan	16		-	-	-		-	-	-																	-					8
	Verona	41				-	-	-		-																	-					9
	Waterton	17		-	-	-	-	-		-								-									-		-			5
ES	Chords	46,50		-	-	-		-	-	-	-	-	-							-												8
SERIES	Diffused White Laminate	46,50		-	-	-	-	-	-	-	-			-				=	-	=	=						-					10
RO	Mistlite	46,50		-	-	-		-	-	-	-	-	-	-	-												-					8
REI	Narrow Reed	46,50			-	-		-	-	-	-	-		-													-					8
SOLUTION / RETRO	Rooftop	46,50						-																								8
TIO	Sandblast	46,50			-			-	-	-																						9
JLU	Sable	46,50			-			-	-	-																						8
SC	Screen Dot	46,50																														7

*West Coast: Not shown in brochure but available for viewing on our website. Contact your dealer for availability.

Note: Due to ongoing product development we reserve the right to make changes in design, materials and specifications without notice.

Transoms: Are available as special order for Deco Series. Exceptions Noted. Please contact your dealer for more information.





DEALER STAMP



www.extremedoors.ca

